

# Delivery Address B2B Widget

## Widget Use

Renders the B2B address input fields during checkout.

## Example of Widget Use

Delivery Details

Customer Reference \*

P/Order 12345

Delivery Address \*

Please Select...

Commerce Vision

30 Lisburn Street

EAST BRISBANE

QLD

Postcode \*

4169

Delivery Instructions

Please deliver during business hours, thank you.

☒ Authority to leave at alternate location if you are unavailable

Reception

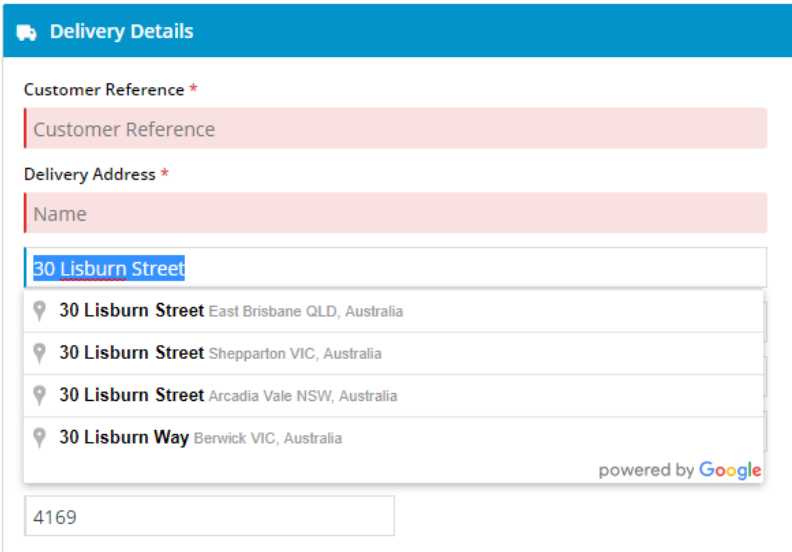
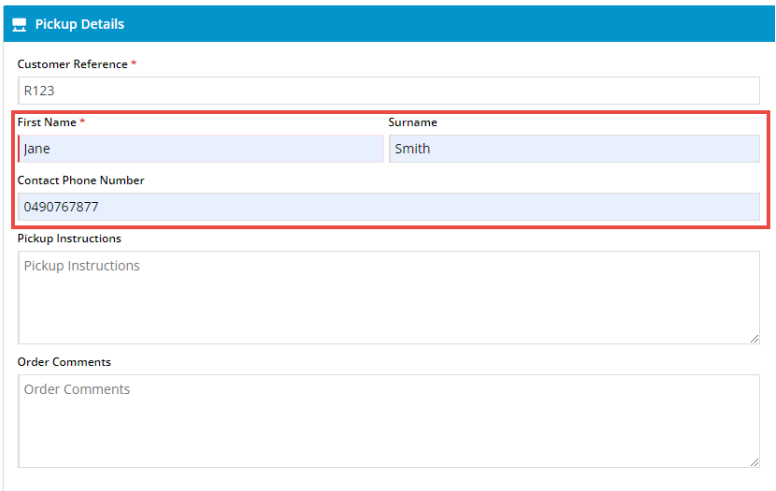
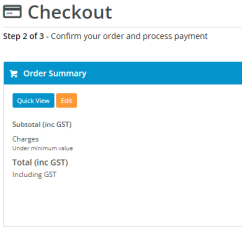
## Where can the Widget be placed?

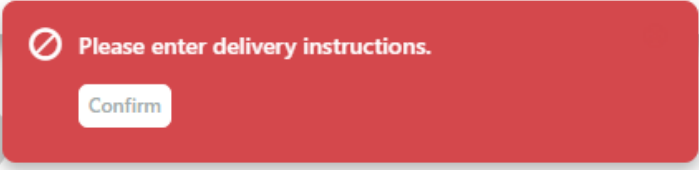
The widget can be used in the following templates:

- Checkout Template
- Checkout Quote Template
- Guest Checkout Template
- PayPal Express Template

## Widget Options

Option	Use	Comments
Description	A short specific description of this widget's use.	This description is added to the
Layer	The layer the widget is valid for. For this widget, the layer would generally be B2B.	Use <a href="#">layering</a> to limit widget con  To use the same widget for mo each time.
Use Suburb / State / Postcode Validation?	Whether the system is to validate address entered by the user.  <b>IMPORTANT</b> - If the value is changed here, contact Commerce Vision to ensure the same value is entered for server-side validation settings.	Default: No  Use dropdown to select Suburb

Use Google Address Lookup?	<p>Whether Google Address Lookup is used when buyer starts entering their address.</p> <p><b>NOTE</b> - This requires a Google Maps API Key. See: <a href="#">Create Google API Key</a></p> 	<p>Default: disabled</p> <p>Toggle to enable</p>
Use Google Address Lookup Default Behaviour?	<p>Whether the Google address should be the default.</p>	<p>Default: disabled</p> <p>Toggle to enable</p>
Use Store Pickup?	<p>Whether to offer the Pickup option to users during checkout (where there are pickup options available).</p>	<p>Default: enabled</p> <p>Toggle to disable</p>
Ask Store Pickup Contact Details?	<p>Whether to request user's contact name and phone for pickup.</p> <p>(Only applies if there are pickup options available)</p>	<p>Default: disabled</p> <p>Toggle to enable</p>
Ask Click And Collect Pickup Contact Details?	<p>Whether to let user enter their contact name and phone number when pickup is selected.</p> 	<p>Default: disabled</p> <p>Toggle to enable</p> <p>Provides a space for the B2B b</p> 

Show Address Input Prompts?	Whether to display the prompts above each field of the Delivery Address (e.g. Address Line 1, Address Line 2, etc.)	Default: disabled Toggle to enable
Multiple Address Show Full Address?	Whether to show full addresses when multiple addresses are displayed in the dropdown	Default: disabled Toggle to enable
Full Address Field Separator	Add a character, e.g., comma, that displays to separate different parts of a full address	
Show Authority To Leave?	Whether the Authority To Leave checkbox and options are displayed during checkout.	Default: disabled Toggle to enable
Pickup Instructions Are Mandatory?	If pickup is selected by user, must they enter pickup instructions?	Default: disabled Toggle to enable
Pickup Instructions Required Error Message	Error message shown when pickup instructions are mandatory and the user has not entered any.	Default: Please enter pickup instructions
Delivery Instructions Are Mandatory?	<p>If delivery is selected by user, must they enter delivery instructions?</p> <p>When on, * indicates mandatory field.</p> <p><b>Delivery Instructions *</b></p> <p>Delivery Instructions</p>	Default: disabled Toggle to enable
Delivery Instructions Required Error Message	<p>Error message shown when delivery instructions are mandatory and the user tries to check out with no instructions entered.</p> 	Default: Please enter delivery instructions
Maximum Length Of Order Comments	Allow comments to the orders on checkout. These comments are then written to a pre-determined field on the ERP order on integration.	Required Field
<b>Titles</b>		
Heading	Text displayed at the top of the widget.	Default: Delivery Details
Heading Icon	Icon displayed to the left of the heading text.	Default: cv-ico-general-truck
Delivery Options Heading	Heading text displayed for the Delivery / Pickup selection.	Default: Delivery Options
Delivery Options Heading Icon	Icon displayed to the left of the Delivery Options Heading text.	Default: cv-ico-general-shipping
Pickup Heading	Heading text displayed for the pickup details section.	Default: Pickup Details
Pickup Heading Icon	Icon displayed to the left of the Pickup Heading text.	Default: cv-ico-general-store
Email Heading	Heading text displayed for delivery by email section.	Default: Email Details

Email Heading Icon	Icon displayed with heading for delivery by email.	Default: cv-ico-general-mail
<b>Notifications</b>		
Delivery Address Updated Success Message	For use with Address Validation	Default: Delivery address updated
Order Reference Mandatory Message	The message text displayed when the Order Reference field is mandatory and the user leaves it blank.	This content is displayed as bold Default: Please enter an order reference
Missing Delivery Address Fields Message	The message text displayed when one or more of the mandatory address fields are left blank.	Default : Not all the mandatory address fields are provided
Copy Order Confirmation Mandatory Message	The message text displayed when the Copy Order Confirmation option is selected, but no email address is provided.	Default: Please enter an email address
Copy Order Confirmation Invalid Email Message	The message text displayed when one or more of the CC email addresses provided is deemed invalid.	Default: One of the copy confirmation email addresses is invalid
Attention To Updated Success Message	The message text displayed when the user updates the For the Attention Of field.	Default: Attention to and phone number updated
Pickup Contact Details Incomplete	The message text displayed when one or more of the Pickup Contact Details fields are left blank.	Default: Pickup contact details are incomplete
<b>Prompts</b>		
Delivery Option Delivery Prompt	The label for the Delivery option.	Default: Delivery
Delivery Option Pickup Prompt	The label for the Pickup option.	Default: Pickup
Customer Reference Prompt	The label for the Customer Reference field.	Default: Customer Reference
Delivery Address Prompt	The label for the Delivery Address fields.	Default: Delivery Address
Delivery Instructions Prompt	The label for the Delivery Instructions field.	Default: Delivery Instructions
Pickup Instructions Prompt	The label for the Pickup Instructions field.	Default: Pickup Instructions
Email Delivery Prompt	The label for the Email Delivery Instructions field.	Default: Email Delivery
Order Comments Prompt	The label for the Order Comments field.	Default: Order Comments

Copy Order Confirmation Prompt	The label for the Copy Order Confirmation tick box.	Default: CC Order Confirmation
Attention To Name Prompt	The label for the Attention To Name field.	Default: For The Attention Of
Attention To Phone Prompt	The label for the Attention To Phone field.	Default: Telephone
Third Party Delivery Prompt	The label for the drop ship option.	Default: Direct Ship to Customer
Save Third Party Delivery Address Prompt	The label next to the Save option for drop ship addresses.	Default: Save Address
<b>Authority to Leave</b>		
Leave At Alternative Location Prompt	The label for the Authority To Leave tick box.	Default: Authority to leave at alternative location
Authority To Leave Prompt	The label for the selected option in the review screen.	Default: Authority To Leave
Authority To Leave Options	Semicolon-separated list of authority to leave options, to be displayed in the rendered output.	Default: Reception; Front Door; Back Door
Authority To Leave Format	The format in which to display the Authority To Leave options when rendering in the output.	Default: Authority To Leave {0}
Authority To Leave Updated Success Message	The confirmation text displayed when the user changes/updates the selected Authority To Leave option.	Default: Authority to leave updated successfully
<b>Address Lookup</b>		
Enable Address Lookup	This setting + the feature setting need to be enabled for the address lookup provider functionality to work for this particular widget.	Default: Disabled Toggle to Enable Not a required option
Address Lookup Prompt	The label for the address input field.	Default: Street Address
Address Lookup Help	The help text for address input.	Default: Start typing your address
Use Google Address Lookup Default Behaviour?	Whether the Google address should be the default. <b>NOTE</b> - This requires a Google Maps API Key. See: <a href="#">Create Google API Key</a>	Default: Enabled Toggle to Disable Not a required option
Number Of Suggestions	The number of options returned once the user starts typing their address into the input field.	Default: 10
Minimum Lookup Length	The number of characters the user must type before suggestions are returned.	Default: 4

Show Manual Address Input Confirmation	Enable the checkbox that ask the buyer to confirm that the manual address they have entered is correct.	Default: Enabled Toggle to Disable Not a required option
Manual Address Input Confirmation Label	The message that the buyer will see when ' <i>Show Manual Address Input Confirmation</i> ' is enabled.  The message to display to the buyer is to be typed in the WYSIWYG editor.	Required Field
Validation Manual Address Input Confirmation Required Message	The error message that appears when the buyer does not confirm that they have entered in a manual delivery address	Required Field
No Address Lookup Found Message	The message that is displayed within the suggestions drop down list. This message is displayed when the lookup provider does not render any results.  The <i>No Address Lookup Found Message</i> is a linked resource. This means if you update the message in one location it will update it across all widgets that are using the same resource.	Required Field

## Related help

- [Delivery Option Settings](#)
- [Click and Collect - Mixed Delivery Methods](#)
- [Google API Address Validation](#)
- [Allow Partial Payment Orders](#)
- [Click and Collect - Email Delivery](#)
- [Authority To Leave](#)
- [Click & Collect - Shipping Settings](#)
- [Email Order Address Widget](#)
- [Store Locator Maintenance](#)

## Related widgets

- [Third Party Delivery Widget](#)
- [Delivery Method Widget](#)
- [Delivery Address B2C Widget](#)
- [Delivery Address B2B Widget](#)
- [Email Delivery Instructions Widget](#)
- [Delivery Options - Click And Collect Widget](#)
- [Delivery Options - Click And Collect Widget](#)