

Openpay Summary Widget

Widget Use

Renders Openpay marketing information for a product on the product detail page. Use this widget instead of the [Product Purchase Details widget](#) if you want to customise tagline placement on the template.


Example of Widget Use

Openpay tagline

With locally stored content



\$79.99 inc GST

 Available for Delivery  Unavailable for Pickup

1

+

 Add to cart

Technical Specifications

Brands

Head



openpay \$8.00 today and 4 fortnightly interest free payments of \$18.00 [Learn More](#)

 Download

With content directly from Openpay



\$83.05 inc GST

 Available for Delivery  Available for Pickup

1

+

 Add to cart

Technical Specifications

Brands

Wilson

openpay \$8.31 today and 4 fortnightly interest free payments of \$18.69 [Learn More](#)

 Download

Where can the Widget be placed?

The widget can be used in the following templates:

- Product Detail Template

Widget Options

To customise the logos and taglines, go to the [Openpay site](#) for logo branding and download details.

Option	Use	Comments	Available from Version
Description	Short description of the widget	This description is added to the widget title. It makes the widget's use clear on the template page.	All
Layer	The layer that the widget will be shown on	Use layering to limit widget content to certain groups of users. To use the same widget for more than one user group but with different options set, add the widget as many times as needed in the same zone. Then add layering to define the user group each time.	All
Attributed Product Price Display	Determines the price shown for master products in the list. Select from: <ul style="list-style-type: none"> Default Functionality Don't Show Price From Default Price From First 	<ul style="list-style-type: none"> Default Functionality - the nett price for one is displayed. This value is derived from the master code. Don't Show - no price is displayed for master products - the user must select attributes in order to view pricing. Price From Default - the price for the option marked as 'Default' in Attribute Maintenance is displayed. Price From First - the price for the first attribute option in the list is displayed. 	4.36
Strip Zero Decimal Amounts	When the price is an even dollar amount, the cents are stripped from the display. (For example, \$147.00 would be displayed as \$147)	Default: disabled Toggle to enable	4.36
Openpay Summary			
Openpay 'Learn More' Button Text	Text on the Learn More button.	Default: Learn More	4.36
Openpay Not Available Message - Under Minimum Amount	Text for Openpay not available message when product is under the minimum amount.	Default: Minimum order of {0} required for Openpay {0} - placeholder for minimum amount set.	4.36
Openpay Not Available Message - Over Maximum Amount	Text for Openpay not available message when product is over the minimum amount.	Default: Order cannot exceed {0} for Openpay {0} - placeholder for maximum amount set.	4.36
Openpay Summary Message	Text displayed on the Openpay tag line.	Default : {depositAmount} today and {numberOfInstallments} fortnightly interest free payments of {installmentAmount}	4.36
Openpay No Price Message	Text displayed when a product has no price so Openpay cannot be calculated.	Default: Buy now. Pay smarter.	4.36
Openpay Popup			
Openpay Company Banner	Openpay banner.	Default banner image loaded to local server in this widget. Use the file uploader to replace with another image.	4.36
Openpay Company Logo	Your company logo.	Default logo loaded to local server in this widget. Use the file uploader to replace with another image.	4.36
Openpay Popup Logo	Openpay logo.	Default: Openpay logo for popup. Use the file uploader to replace with another image.	4.36
Openpay Summary Heading	Text for main heading.	Default: Buy Now. Pay Smarter	4.36
Openpay Summary Details	Text in centre pill about order amounts valid for Openpay.	Default: Available on orders from {0} - {1} {0} - placeholder for minimum amount {1} - placeholder for maximum amount	4.36
Openpay Checkout Information Text	Text displayed under the basket icon.	Default: Shop & checkout	4.36
Openpay Payment Information Text	Text displayed under the payment icon.	Default: Select Openpay as your payment method	4.36
Openpay Calendar Information Text	Text displayed under the calendar icon.	Default: Register & design your plan	4.36

Openpay Payment Conditions	General qualifying conditions at bottom of the popup.	<p>Default:</p> <p>If you are 18 years or older and a permanent resident of Australia, all you'll need is a</p> <ul style="list-style-type: none"> • Debit or Credit card • Email address • The required deposit • Mobile phone 	4.36
----------------------------	---	---	------

Related help

- [Buy Now, Pay Later - Openpay](#)

Related widgets

- [Product Subscription Purchased Widget](#)
- [Product Purchase Details Widget](#)