

# Cart Buttons Widget


## Widget Use

Renders the set of buttons in the Cart used for accessing further functions such as updating an order or emptying the cart.

## Example of Widget Use

Following are examples of the widget in use:

**Cart Buttons**

 Shopping Cart

Please review your cart before checkout.

Notify Me When In Stock

Save As Template

Create Standing Order

Hold Order

Update Order

Remove All

Request Quote



## Where can the Widget be placed?

The widget can be used in the following templates:

- Cart Template

## Widget Options

General Options	Use	Comments	Available from Version
Description	A short description of the widget's use.	We recommended this field be updated so the widget's purpose is clear at a glance from the template page.	All
Layer	The layer the widget is valid for.	<p>The <a href="#">layering technology</a> allows for the content to be shown to specific audiences.</p> <p>This is handy if the content is only valid for a certain type of user, or if the same widget is required for more than one audience, but different configuration is needed.</p> <p>The widget can be added to the zone more than once and the layer feature can determine which audience can see each widget.</p>	All
Show On Mobile?	Enables the display of the widget on mobile devices.	Tick to enable	All
Right Align?	Pushes the widget to the right of the zone it is located in.	Tick to enable	All
Show 'Notify Me When In Stock' button?	Includes the 'Notify Me' button when there are out of stock items present in the cart.	Tick to enable	3.79
Show 'Empty Cart Confirmation' box?	Determines whether a modal window appears requesting user confirmation on emptying of the cart.	Default is: ticked Untick to disable	3.84
Show 'Hold Reference' input box?	Determines whether a modal window appears for the user to input a reference for the order they are placing on hold (instead of re-directing the user to the 'Orders On Hold' page).	Default is: unticked Tick to enable	3.87
Titles	Use	Comments	
Empty Cart Popup Confirmation Header	The heading at the top of the modal confirmation window.	Default is: Confirmation	3.84
Empty Cart Popup Sub Header	The subtitle text displayed in the modal confirmation window.	Default is: Are you sure you want to remove all products in the cart?	3.84
Hold Reference Input Box Header	The heading at the top of the hold reference window.	Default is: Reference	3.87

Hold Reference Input Box Sub Header	The subtitle text displayed in the hold reference window.	Default is: Please enter a Reference for this order to help identify it.	3.87
<b>Buttons</b>			
Notify Me When In Stock Button Label	The text displayed on the 'Notify Me' button.	Default is: Notify Me When In Stock	3.79
Empty Cart Popup Cancel Button Text	The text displayed on the 'Cancel' button in the modal confirmation window.	Default is: Cancel	3.84
Empty Cart Popup Confirm Button Text	The text displayed on the 'Confirm' button in the modal confirmation window.	Default is: Confirm	3.84
Hold Reference PopUp Cancel Button Text	The text displayed on the 'Cancel' button in the modal hold reference window.	Default is: Cancel	3.87
Hold Reference PopUp Confirm and Stay on Page Button Text	The text displayed on the 'Confirm + Continue' button in the modal hold reference window.	Default is: Confirm (Stay on Page)	3.87
Hold Reference PopUp Confirm and Redirect Button Text	The text displayed on the 'Confirm + Redirect' button in the modal hold reference window.	Default is: Confirm (Go to Orders on Hold)	3.87
Update Order Button Label	The text displayed on the 'Update Order' button.	Default is: Update Order	All
Hold Order Button Label	The text displayed on the 'Hold Order' button.	Default is: Hold Order	All
Save As Template Button Label	The text displayed on the 'Save as Template' button.	Default is: Save As Template	All
Empty Cart Button Label	The text displayed on the 'Empty Cart' button.	Default is: Remove All	All
Design Stamps Button Label	The text displayed on the 'Design Stamp' button.	Default is: Design Stamps	3.87
Request Quote Button Label	The text displayed on the 'Request Quote' button.	Default is: Request Quote	3.87
<b>Notifications</b>	<b>Use</b>	<b>Comments</b>	
Online Discount Found Message	The popup message displayed to the user when quantities of an eligible product has been updated in the cart and the discount has been recalculated.	Default: 'Your order has been changed, please review the individual discounts.'  This message can also be edited in the <a href="#">Order Lines Widget</a> .	4.27
Online Discount Not Found Message	The popup message displayed to the user when quantities of an eligible product has been updated in the cart and the discount no longer applies.	Default: 'No discounts found.'  This message can also be edited in the <a href="#">Order Lines Widget</a> .	4.27
<b>Standing Orders</b>	<b>Use</b>	<b>Comments</b>	
Button Prompt	Text displayed on the button User selects to save the order as a standing order.  	<b>NOTE</b> - the Standing Orders feature may not be implemented on your website.  Default: Create Standing Order	4.08
Button Icon	Icon that is displayed on the Create Standing Order button  	Default: cv-ico-general-clock	4.08

## Related help

- [What is a Template?](#)
- [Add Product To Order Template Widget](#)
- [Data Load Templates \(end user\)](#)
- [Assigning role-based Category Templates](#)
- [Reviewing Changes to a Template Before Saving \(2014 R1\)](#)
- [Content Management - Template properties](#)
- [Editing with the Content Editor \(2014 R1\)](#)

## Related widgets

- [Quantity In Cart Widget](#)
- [Cart Quote Button Widget](#)
- [Cart Freight Estimator Widget](#)
- [Cart Summary Widget](#)
- [Cart Checkout Button Widget](#)
- [Product Quantity In Cart Widget](#)
- [Product Add To Cart Widget](#)
- [Cart Fast Order Entry Widget](#)
- [Cart Promotional Code Entry Widget](#)
- [Cart Order Summary Totals Widget](#)
- [Cart PayPalExpress Page Button Widget](#)
- [Cart Cancel Quote Button Widget](#)
- [Product List Add To Cart Widget](#)
- [PayPal Pay Later Cart Summary Widget](#)
- [Product List Add All To Cart Widget](#)