





Order Confirmation Payment Info Widget

Widget Use

Renders EFT and BPAY payment details where the bank receipt number is not required from the user, or the pickup deposit on the Order Confirmation page .

Example of Widget Use

Following are examples of the widget in use:

Bank Deposit Confirmation	Credit Card Deposit
<div data-bbox="149 560 1063 867"><div data-bbox="149 560 430 600"> Confirmation</div><div data-bbox="149 619 342 638">Step 3 of 3 - Confirmation</div><div data-bbox="149 678 228 709"> Print</div><div data-bbox="149 732 368 766"> Order Successful!</div><div data-bbox="149 793 782 812">You will receive an email detailing your order once your payment has been confirmed.</div><div data-bbox="149 835 488 854">The details of your order are displayed below.</div></div> <div data-bbox="149 875 1063 1039"><div data-bbox="167 894 446 917">Payment Reference Number: 77</div><div data-bbox="167 938 269 955">Deposit Details</div><div data-bbox="167 963 381 1018"><div>BSB:</div><div>Account Number:</div><div>Account Name:</div><div>BSB</div><div>Account No</div><div>EFT Name</div></div></div> <div data-bbox="149 1056 1063 1304"><div data-bbox="149 1056 1063 1106"> Delivery Address</div><div data-bbox="167 1121 555 1262"><div>Customer Reference:</div><div>Address:</div><div>1001</div><div>Alternate Address 1</div><div>30 Lillburn Street</div><div>ENST BRISBANE</div><div>QLD</div><div>4100</div></div></div>	<div data-bbox="1170 569 1495 592">The details of your order are displayed below.</div> <div data-bbox="1170 619 1495 854"><div data-bbox="1193 644 1495 678">Payment Reference Number: 77</div><div data-bbox="1193 699 1325 720">Deposit Details</div><div data-bbox="1193 732 1456 829"><div>Credit Card Taken:</div><div>Payment Amount:</div><div>Balance Amount:</div><div>Receipt Number:</div><div>VISA</div><div>\$50.00</div><div>\$33.05</div><div>30307154</div></div></div>

Where can the Widget be placed?

The widget can be used in the following templates:

- Order Confirmation Page Template

Widget Options

Option	Use	Comments	Available from Version
Description	A short description of the widget's use.	We recommend this field be updated so the widget's purpose is clear at a glance from the template page.	All

Layer	The layer the widget is valid for.	<p>The layering technology allows for the content to be shown to specific audiences.</p> <p>This is handy if the content is only valid for a certain type of user, or if the same widget is required for more than one audience but different configuration are needed.</p> <p>The widget can be added to the zone more than once and the layer feature can determine which audience can see each widget.</p>	All
Payment Reference Title	Text for the heading of payment reference	Default: Payment Reference Number:	
Deposit Details Title	Text for deposit details title	Default: Deposit Details	
Credit Card Taken Label	Text for credit card label	Default: Credit Card Taken:	
Payment Amount Label	Text for payment amount label	Default: Payment Amount:	
Balance Amount Label	Text for balance amount label	Default: Balance Amount:	
Receipt Number Label	Text for receipt number label	Default: Receipt Number:	

Please note - this widget will only render where system setting 'Disable Bank Receipt Number' has been ticked for EFT, or 'Disable Bank Receipt Number (BPAY)' has been ticked for BPAY.

Related help

Content by label

There is no content with the specified labels